

#### Features

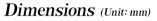
- RoHS compliant design
- One, 8 cm cooling fan with replaceable fan filter
- Plastic front panel with cover door

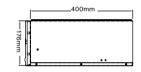
### Specifications

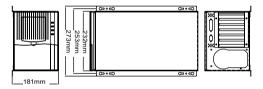
—		
♦ Construction	Metal with plastic front panel	
♦ SBC Form Factor	Full-size, slot CPU card	
♦ Drive Bays	1 x Front- accessible 3.5" 1 x 5.25" 1 x 3.5" HDD	
♦ Cooling Fans	1 x 8 cm	
♦ I/O Openings	1 x LPT, 1 x COM	
♦ Expansion Slots	6 slots	
♦ Indicators	Power, HDD	
♦ Button	Power switch, reset	
Operating Temperature	0°C ~ 50°C	
Operating Humidity	10% ~ 90%	
♦ Color	B: Black	
♦ Weight (Net/Gross)	5.6 kg/8.8 kg	
Dimensions (DxWxH)	421 mm x 232 mm x 176 mm	

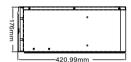
# **Ordering Information**

Part No.	Description
PAC-1000GB-R20/300W	6-Slot Full-size Chassis, Black, 1x 8 cm fan, w/300W ATX PSU









## **Backplane** Options

Model No.	SBC Type	PCI	PCI	ISA	PCle				PSU
woder wo. SBC Type	FCI	IЗА	x1	x4	x8	x16	Connector		
BP-6S-RS	ISA	0	6	0	0	0	0	AT	
IP-6S-RS	PCISA	3	2	0	0	0	0	AT	
IP-6SA-RS	PCISA	3	2	0	0	0	0	ATX	
PCI-6S-RS	PICMG 1.0	4	2	0	0	0	0	AT/ATX	
PE-6S2*	PICMG 1.3	3	0	0	1	0	1	ATX	
SPE-6S	PICMG 1.3	0	0	0	5	0	0	ATX	

\*Only R20 or later versions support PICMG 1.3 backplane

### **Power Supply Options**

Туре	Model No.	Watt			
ATX	63010-010300-020-RS	300W			
	63010-010400-020-RS	400W			

PAC-1000G supports single PS/2 PSU. For more IEI PSU models, please refer to section 5 or visit www.ieiworld.com.